2022-2023 **REIT Quick Facts**

For financial professionals

NEW for 2022-2023

Performance Data: REITs and Inflation

Updated Morningstar[®] Fact Sheets

Are REITs underrepresented in your clients' portfolios?

If you are among the 83% of financial professionals who recommend the use of REITs¹, you recognize that:



In addition to stocks, bonds and cash, commercial real estate is a fundamental asset class representing 15% of the U.S. investment market²



REITs have been a low cost, effective and liquid means of investing in this asset class, allowing your clients to build a diversified portfolio that covers the entire U.S. investment market

- 3 Commercial real estate can bring unique attributes to a portfolio including:
 - A distinct economic cycle relative to most other stocks and bonds
 - Potential inflation protection
 - Reliable income returns³



Key Insights

Morningstar[®] Fact Sheets | Market Commentary

REITs are real estate working for you

The REIT approach to real estate investing provides investors with a straightforward and transparent means of accessing a fundamental asset class in order to pursue distinct goals.

Performance

The real estate market is the primary driver of REIT returns, therefore REITs may be used as a liquid proxy for gaining access to the entire commercial real estate asset class²

Liquidity

Bought and sold like other stocks, mutual funds and ETFs

Diversification

Historic low correlation with other stocks and bonds⁴

Dividends

Reliable income returns³ have been driven by high and growing income from rents plus capital appreciation over time

Inflation Protection

Due in part to the fact that many leases are tied to inflation and that real estate values have historically tended to increase in response to rising replacement costs Key performance statistics through December 31, 2021 include:

> 2⁴ The trailing 25-year annualized total return of the Index*

The total number of years out of the past 25 that the Index* has outperformed the S&P 500

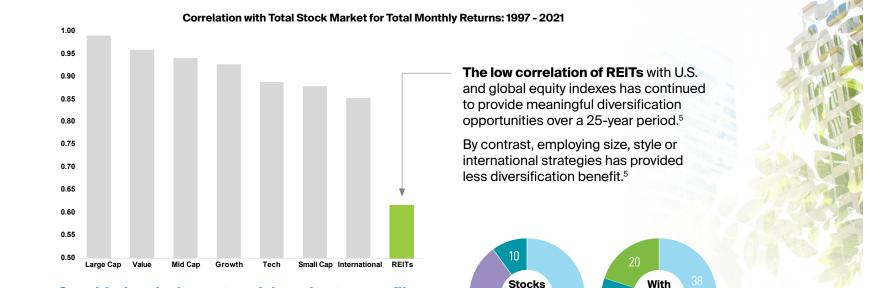
> 5% The dividend yield of the Index* (which was more than double the S&P 500 dividend yield of 1.2%)

Key performance data for the FTSE Nareit All Equity REITs Index through 12/31/21. For the latest data, visit reit.com/data-research Why REITs

reit.com/quickfacts

Exploring diversification opportunities

Over the past few decades, assets have become increasingly correlated. This has challenged advisors to identify investments to better diversify their clients' portfolios. Fortunately, REITs provide them access to meaningful diversification opportunities.⁶ In fact, according to Chatham Partners' research, the vast majority (83%) of advisors now invest their clients in REITs and the most frequently cited attribute they cite is "portfolio diversification."¹ Following are illustrations of the low correlation REITs have had with the broad stock market and how they could improve a portfolio's risk-and-return profile.



and

Bonds

10.2

9.9

Bonds

Return (%)

Risk (%)

Stocks

20%

REITs

10.7

9.9

REITs

Return (%)

Treasury Bills

Risk (%)

REITs and Diversification

Considering the impact on risk-and-return profiles Morningstar has found that adding an allocation of REITs to a hypothetical portfolio:

- Increased returns without increasing risk (1972-2021)⁶
- Added meaningful diversification—other stocks are subject to the business cycle while REITs represent a separate and unique asset class subject to the real estate market cycle

Morningstar[®] Fact Sheets | Market Commentary

What is an appropriate allocation to REITs?

The answer will vary based on each investor's goals, risk tolerance and investment horizon, but here are some key insights that can help:

- Multiple studies have found that the optimal REIT portfolio allocation may be between 5% and 15%.6
- David F. Swensen, PhD, noted late CIO of the Yale endowment and author of Unconventional Success: A Fundamental Approach to Personal Investment, recommended a 15% allocation to REITs in his model portfolio for investors.

Further insight comes from Chatham Partners' research which found that advisors recommend allocations to REITs in the range of 4% to 12% – irrespective of the client's age – from early career



Leading Perspectives

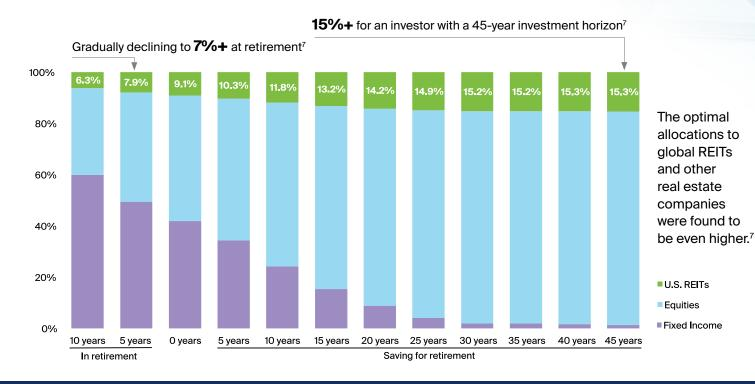


to in retirement.¹

reit.com/quickfacts

How do lifestages affect the optimal REIT allocation?

As this Wilshire Funds Management Glide Path Model shows, an optimal allocation for certain investors could start at 15%+ for an investor with a 45-year investment horizon, gradually declining to 7%+ at retirement and 6%+ after 10 years in retirement.⁷

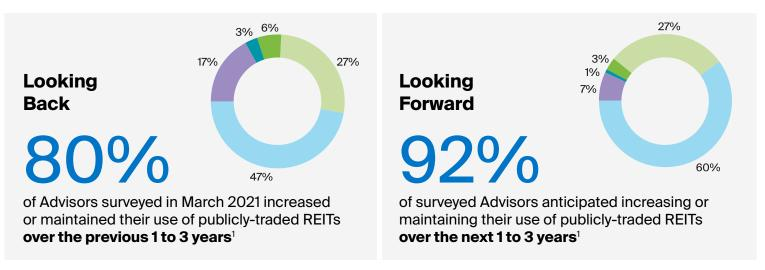


The Role of Lifestages

Morningstar[®] Fact Sheets | Market Commentary

REIT utilization among financial advisors

As the risks and opportunities for investors continue to unfold, a majority of advisors continue to agree on the underlying long-term fundamentals that support the inclusion of REITs within a diversified portfolio.



Increase significantlyIncrease somewhatStay the sameDecrease somewhatDecrease significantly

Monitoring trends the easy way

As in the past, Nareit's Market Commentary Blog offers observations about REITs, outlining both short and long-term risks and opportunities for investors as they evolve.

For the latest updates, click here

Morningstar[®] Fact Sheets | Market Commentary

REIT Utilization

REITs have historically outperformed the broader stock market during periods of high inflation

For example:

From 1972 through 2021 when inflation was 7.0% and higher⁸ The average total stock market return was:

13.4% REITS 7.7% S&P 500

Higher income returns generate this outperformance when rents adjust upwards as new leases are signed and REITs increase dividends to pay out the higher income.

In addition, Equity REITs own buildings – a real asset – whose value has tended to rise with increases in the price level. This has helped to:

- protect REIT investors against inflation; and
- **generate** price gains in stock valuations.

Learn more

REITs and Inflation

reit.com/quickfacts

Looking closer at REIT performance

Here's what these Morningstar[®] Fact Sheets reveal about past REIT performance for the 50-year period ending December 31, 2021 (the longest period for which data are available):

Compared to bonds, T-Bills and other stocks, Largest REITs provided the largest increase in Increase wealth over 50 years. **Details** Adding REITs to a hypothetical portfolio Increased increased returns with no increase in risk. Returns **Details** O Adding REITs to a hypothetical portfolio Extended 0 reduced the risk of outliving assets Lifespan for retirees. **Details**

Morningstar[®] Fact Sheets

Click here to view, download or print the Fact Sheets



Learn more and get performance data for REIT mutual funds and ETFs

List of REIT and Real Estate Funds				
Home + Investing	in REITs			
	are a common way for inv provides a list of real estate rating, performa		sorted by Morningst	
Search for a REIT fund by name	e			

Nareit's free, searchable database is the only place you can:

- RESEARCH more than 300 REIT mutual funds and ETFs for your clients: <u>reit.com/investing/reit-funds</u>
- ACCESS performance details on individual REITs: <u>reit.com/investing/reit-directory</u>



Searchable Database

<u>Morningstar[®] Fact Sheets | Market Commentary</u>

How REITs work

Watch our educational videos explaining the basics of the REIT approach to real estate investment.

Learn more at

Visit now for easy access to:

- Printable Morningstar Fact Sheets
- Featured Research
- Articles and Publications

- List of REIT Funds
- Searchable REIT Directory
- REIT FAQs and more



Additional Resources

Morningstar[®] Fact Sheets | Market Commentary

1. Source: Nareit sponsored REIT Utilization Study of 349 financial advisors by Chatham Partners, LLC, March 2021

- 2. Sources: Stock and bond data from Board of Governors of the Federal Reserve, Financial Accounts of the United States, 2021:Q4; commercial real estate market size data based on Nareit analysis of CoStar property data and CoStar estimates of Commercial Real Estate Market Size, 2021:Q4.
- 3. Source: Nareit sponsored study by Wilshire Funds Management Income Oriented Portfolios Challenges and Solutions, October 2016
- 4. Source: CEM Benchmarking, 2020, available at https://www.reit.com/data-research/updated-cem-benchmarking-study-highlights-reit-performance
- Source: Nareit, FactSet. Data as of December 2021. Total Stock Market: Dow Jones U.S. Total Stock Market Index; Large Cap: S&P 500; Mid Cap: S&P 400; Small Cap: S&P 600; Growth: Russell 1000 Growth; Value: Russell 1000 Value; Tech: Nasdaq Composite; International: MSCI EAFE; REITs: FTSE Nareit All Equity REIT Index.
- 6. Examples of studies within the stated range include: Ibbotson Associates, Morningstar, and Wilshire Funds Management.
- Source: Nareit sponsored study by Wilshire Funds Management, 2020 The Role of REITs and Listed Real Estate Equities in Target Date Fund Allocations. Largecap stocks – Wilshire U.S. Large Cap Index; Small-cap stocks – Wilshire U.S. Small Cap Index; International stocks – MSCI EAFE Index; Emerging Market Equities – MSCI Emerging Markets Index; U.S. bonds – Barclays U.S. Aggregate Bond Index; Non-U.S. bonds – Citigroup Non-USD World GBI; U.S. REITs – FTSE Nareit All Equity REIT Index.
- 8. Nareit analysis of prices for the FTSE Nareit All Equity REIT Index and S&P 500 Index; 1972-2021; inflation measured for all items, all urban consumers.

IMPORTANT: These facts exclusively address stock exchange-listed Equity REITs. To learn how this type of REIT differs from a Mortgage REIT, and how listed REITs differ from non-listed REITs, see the SEC Investor Bulletin Real Estate Investment Trusts (REITs) available at http://sec.gov/investor/alerts/reits.pdf. REIT investments are not suitable for all investors. Past performance is no guarantee of future results.

Unless otherwise indicated, REIT data presented are historical performance data which are derived from, and apply only to, publicly traded securities. While such data are believed to be reliable when prepared or provided, such data are subject to change or restatement. Nareit does not warrant or guarantee such data for accuracy or completeness, and shall not be liable under any legal theory for such data or any errors or omissions therein. See https://www.reit.com/reit/terms-and-conditions-use for important information regarding this data, the underlying assumptions and the limitations of Nareit's liability therefor, all of which are incorporated by reference. Performance results are provided only as a barometer or measure of past performance, and future values will fluctuate from those used in the underlying data. Any investment returns or performance data (past, hypothetical or otherwise) shown herein or in such data are not necessarily indicative of future returns or performance.

This information is solely educational in nature and is not intended by Nareit to serve as the primary basis for any investment decision. Nareit is not acting as an investment adviser, investment fiduciary, broker, dealer or other market participant and does not intend this publication to be a solicitation related to any particular company, nor does it intend to provide investment, legal or tax advice. Any investment returns or performance data (past, hypothetical, or otherwise) are not necessarily indicative of future returns or performance. ©2022 Nareit[®] is the exclusive registered trademark of Nareit[®].

All other brand names and trademarks referenced herein are property of their respective owners.

Nareit[®] is the worldwide representative voice for REITs and publicly traded real estate companies with an interest in U.S. real estate and capital markets. Nareit's members are REITs and other businesses throughout the world that own, operate, and finance income-producing real estate, as well as those firms and individuals who advise, study, and service those businesses. This information is solely educational in nature and is not intended by Nareit to serve as the primary basis for any investment decision. Nareit is not acting as an investment adviser, investment fiduciary, broker, dealer or other market participant. Past performance is no guarantee of future results. It is important to note that REITs may not be suitable for all investors.

Nareit | 1875 | Street, NW | Suite 500 | Washington, D.C. 20006 | 800-3-NAREIT | reit.com

Nareit

Morningstar[®] Fact Sheets | Market Commentary

reit.com/quickfacts

CLOSE X